### Sourcefire Overview Jens Brandt

Regional Sales Manager Nordics and Baltics



#### About Sourcefire

Mission: To be the leading provider of intelligent cyber security solutions for the enterprise.

- Founded in 2001 by Snort Creator, Martin Roesch, CTO
- Headquarters: Columbia, MD
- Focus on enterprise and government customers
- Global Security Alliance ecosystem
- 🗼 NASDAQ: FIRE

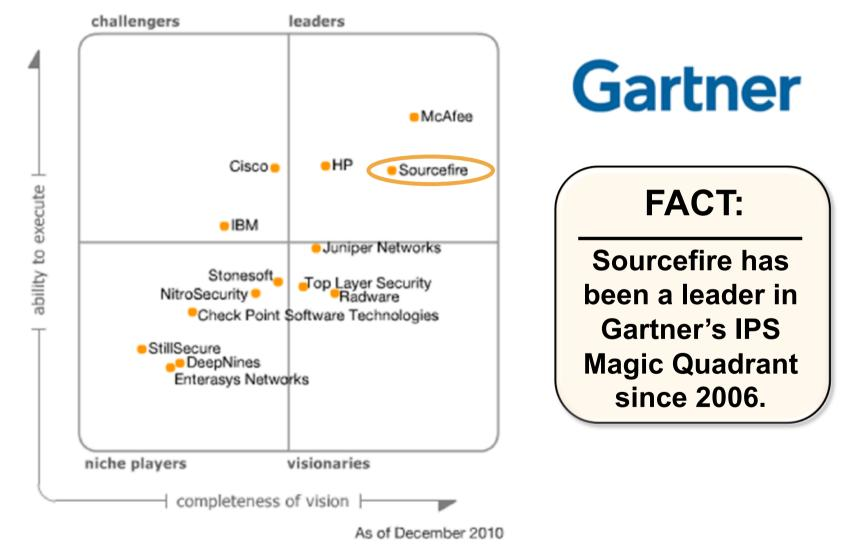








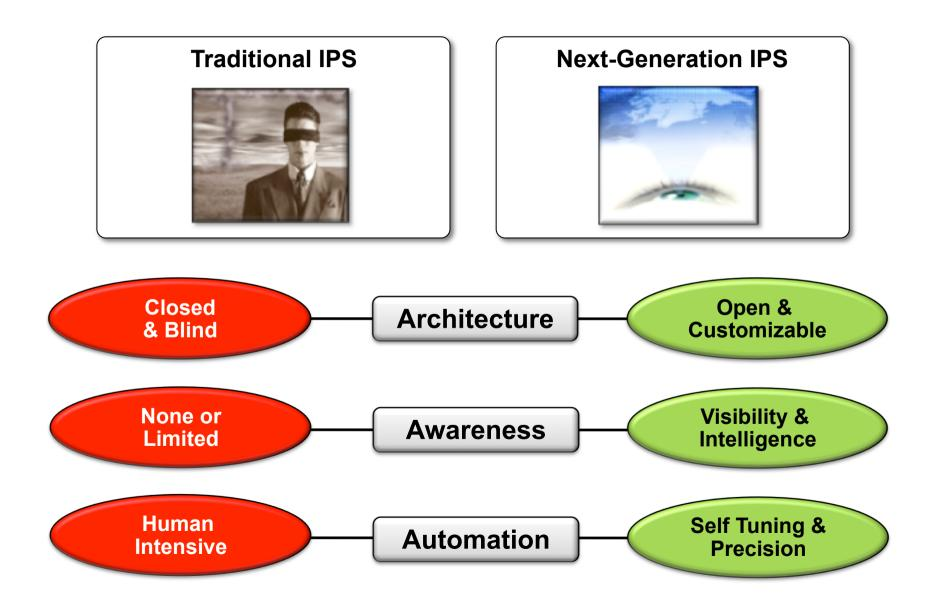
#### Gartner 2010 IPS Magic Quadrant



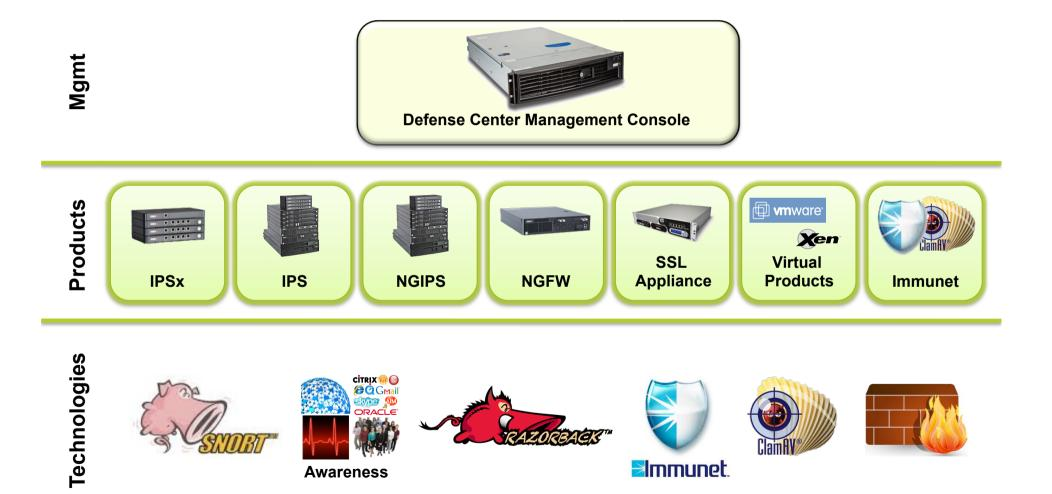
The Magic Quadrant is copyrighted 6 December 2010 by Gartner, Inc. and is reused with permission. The Magic Quadrant is a graphical representation of a marketplace at and for a specific time period. It depicts Gartner's analysis of how certain vendors measure against criteria for that marketplace, as defined by Gartner. Gartner does not endorse any vendor, product or service depicted in the Magic Quadrant, and does not advise technology users to select only those vendors placed in the "Leaders" quadrant. The Magic Quadrant is intended solely as a research tool, and is not meant to be a specific guide to action. Gartner disclaims all warranties, express or implied, with respect to this research, including any warranties of merchantability or fitness for a particular purpose.

### Traditional IPS vs. Next-Generation IPS





### Sourcefire – a comprehensive solution





### Security IS needed











#### Always expect the unexpected!



### Who is this a statue of?





Setty Images

- Born September 1846 in USA
- Died 1911







- Died 1911
- Cause of death?



- Kicked himself to death
- He proved that passwords aren't safe
- 100 years later we still haven't learned the lesson
- They can even kill you...













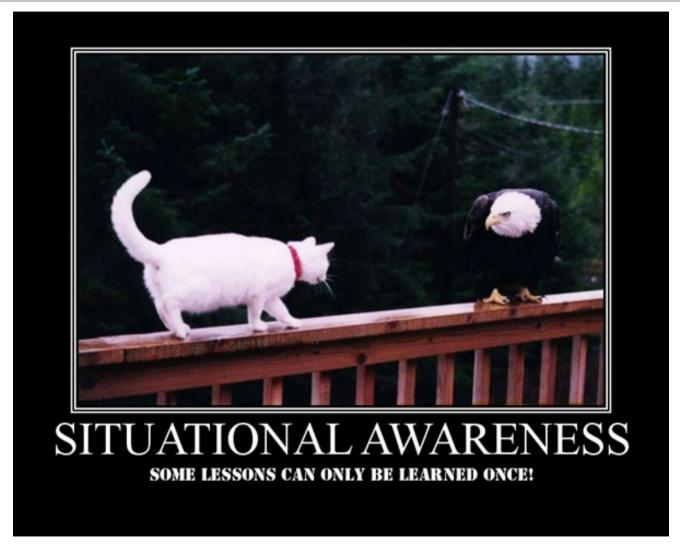


- All face similar problems
- In or out, same problem
- Same challenge
- What makes you smarter?



#### Awareness







### Security is really easy!


Know everything!

Keep track of everything!

Be on top of everything!

Always take the right decision!

Be a superman?







#### Sourcefire is an alarm system



#### IPS is your network's combined automated burglar alarm and security guard force











- Enough awareness?
- Organizations reputation/brand took a big hit.



## Do you...



- Know your soft spots?
- Have awareness enough?
- Have the capacity to handle all security events?
- Amount of incidents can be a big challenge!





# Next-Gen IPS – The Power of Awareness



	<b>Network</b> Know what' s there, what' s vulnerable, and what' s under attack					
	<b>Application</b> Identify change and enforce policy on hundreds of applications					
-	<b>Behavior</b> Detect anomalies in configuration, connections and data flow					
	Identity Know who is doing what, with what, and where					
	COUDCE					



#### Sample RNA Detection



#### Applications



#### **Operating Systems**



#### **Network Infrastructure**

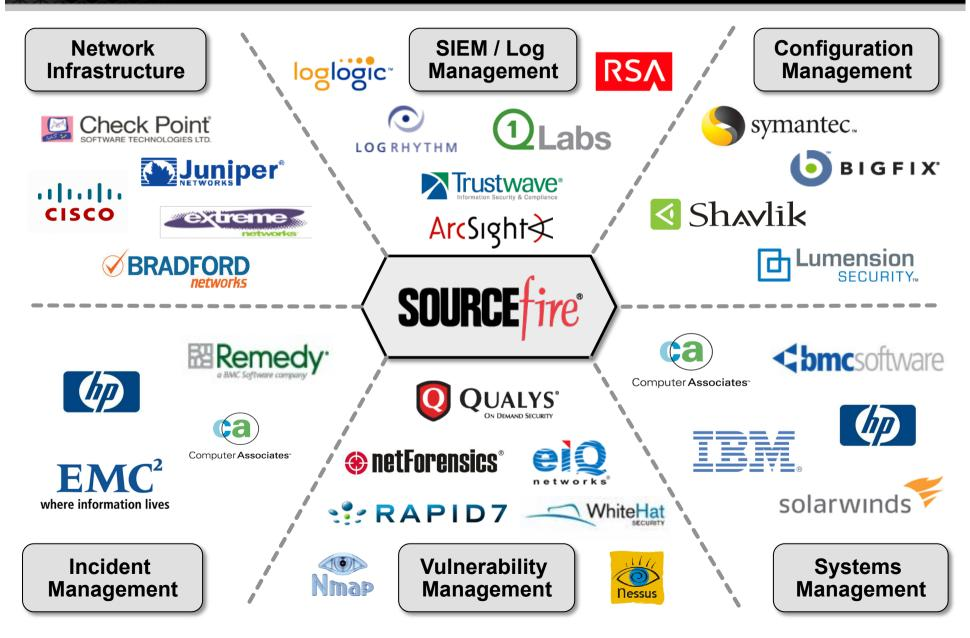


#### Consumer



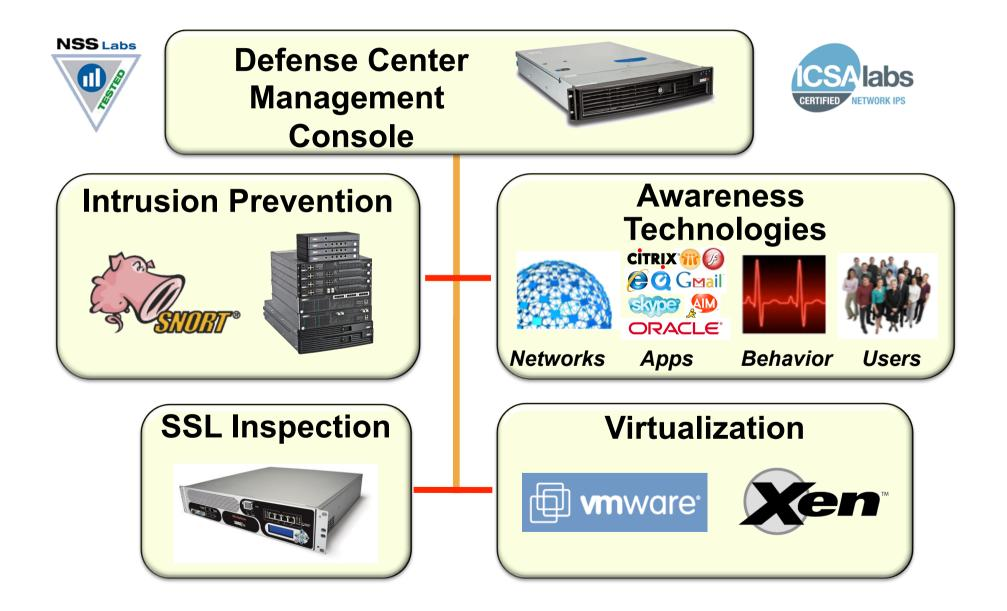
#### **Comprehensive Ecosystem**





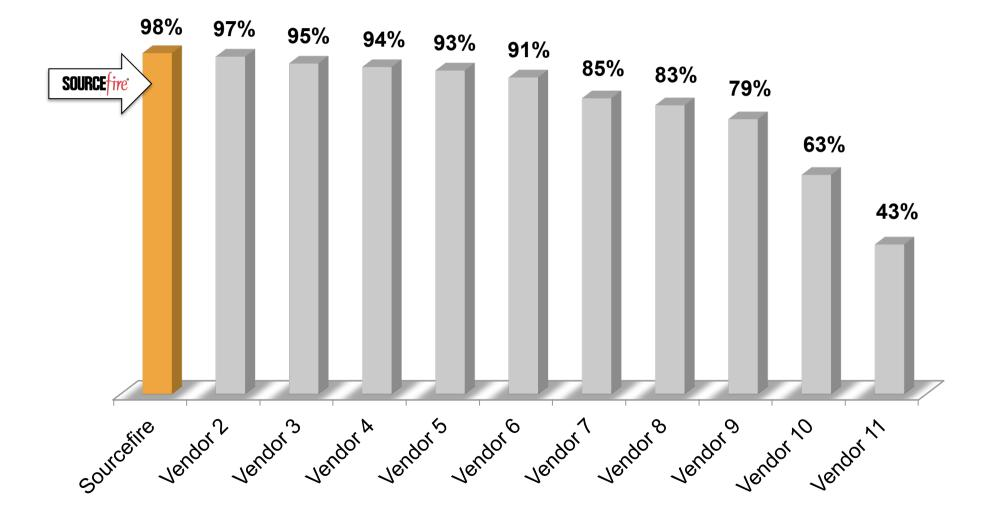
#### **Next-Generation IPS**





#### **Overall Achievable Block Rate**

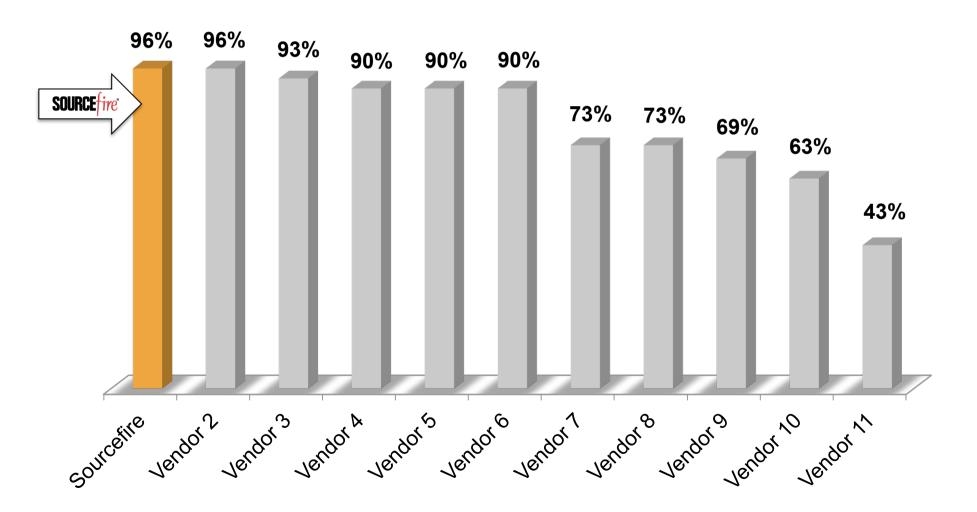




Graphic by Sourcefire, Inc. Source data from NSS Labs "Network IPS 2010 Comparative Test Results."

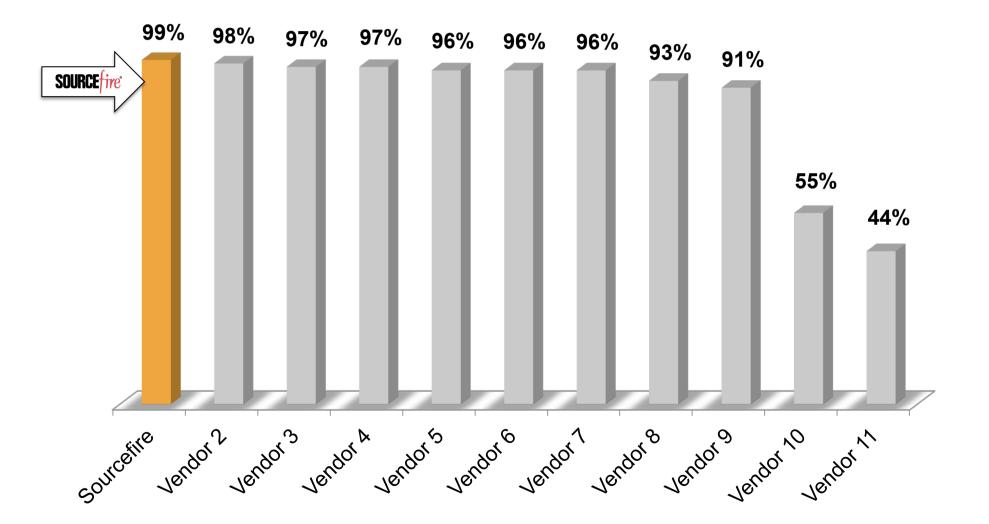


#### Protection Against Server-Side Attacks



Graphic by Sourcefire, Inc. Source data from NSS Labs "Network IPS 2010 Comparative Test Results."

#### **Protection Against Client-Side Attacks**



Graphic by Sourcefire, Inc. Source data from NSS Labs "Network IPS 2010 Comparative Test Results."

#### Vulnerability (CVE) Coverage by Year

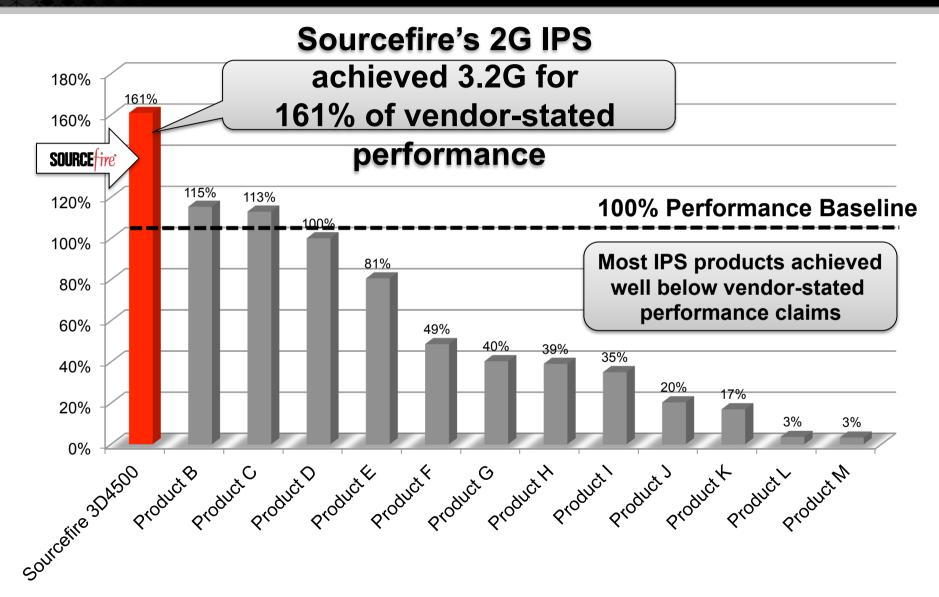


#### 2.4.2 PROTECTION BY YEAR - TUNED POLICY

Ν	Product	2004	2005	2006	2007	2008	2009	2010	TOTAL
SOURCE	Sourcefire	100%	98%	98%	97%	97%	98%	100%	98%
	Vendor 2	100%	99%	97%	98%	97%	95%	95%	97%
	Vendor 3	100%	94%	93%	96%	95%	94%	100%	95%
	Vendor 4	73%	92%	91%	97%	95%	93%	100%	94%
	Vendor 5	100%	94%	96%	96%	91%	88%	100%	93%
	Vendor 4	93%	93%	92%	92%	93%	91%	95%	92%
	Vendor 6	100%	88%	91%	90%	93%	93%	70%	91%
	Vendor 7	93%	83%	82%	82%	88%	88%	100%	85%
	Vendor 8	73%	83%	88%	85%	77%	86%	70%	83%
	Vendor 9	87%	91%	74%	74%	73%	86%	100%	79%
	Vendor 10	73%	71%	61%	68%	59%	53%	95%	63%
	Vendor 10	73%	71%	61%	68%	59%	53%	95%	63%
	Vendor 11	33%	34%	42%	53%	35%	57%	35%	43%



#### Vendor-Stated vs. Actual Performance



iraphic by Sourcefire, Inc. Computations derived from NSS Labs "Network IPS 2010 Comparative Test Result



### Thank you!

jbrandt@sourcefire.com +46 705 113 477

